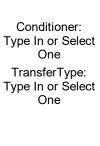
EYC 2016




39 Feet Oil Pattern Distance: **Reverse Brush Drop:** 33 Feet Oil Per Board: 40 uL Forward Oil Total: 13.84 mL Reverse Oil Total: 10.68 mL **Volume Oil Total:** 24.52 mL Forward Boards Crossed: 346 Boards **Reverse Boards Crossed:** 267 Boards **Total Boards Crossed:** 613 Boards

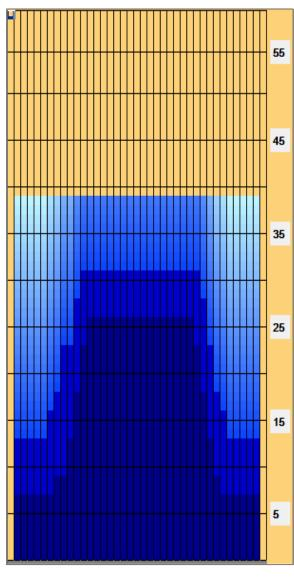
	Start	Stop	Loads	Speed	Crossed	Start	End	Feet	T.Oil
1	2L	2R	5	14	185	0.0	7.9	7.9	7400
2	8L	8R	1	14	25	7.9	9.8	1.9	1000
3	10L	9R	2	14	44	9.8	13.7	3.9	1760
4	11L	10R	2	18	40	13.7	18.8	5.1	1600
5	12L	11R	2	18	36	18.8	23.9	5.1	1440
6	13L	12R	1	18	16	23.9	26.4	2.5	640
7	2L	2R	0	22	0	26.4	39.0	12.6	0
′	2L	ZIV.			Ü	2011	55.0	12.0	
,	21	ER.			0	2011	33.0	12.0	

	Start	Stop	Loads	Speed	Crossed	Start	End	Feet	T.Oil
1	2L	2R	0	30	0	39.0	31.0	-8.0	0
2	12L	11R	1	18	18	31.0	28.5	-2.5	720
3	11L	10R	2	18	40	28.5	23.4	-5.1	1600
4	9L	9R	2	18	46	23.4	18.3	-5.1	1840
5	8L	8R	1	18	25	18.3	15.8	-2.5	1000
6	7L	7R	1	18	27	15.8	13.3	-2.5	1080
7	2L	2R	3	14	111	13.3	7.4	-5.9	4440
8	2L	2R	0	14	0	7.4	0.0	-7.4	0





Forward



Item	3L-7L:18L-18R	8L-12L:18L-18R	13L-17L:18L-18R	18L-18R:17R-13R	18L-18R:12R-8R	18L-18R:7R-3R
Description	Outside Track:Middle	Middle Track:Middle	Inside Track:Middle	MIddle: Inside Track	Middle:Middle Track	Middle:Outside Track
Track Zone Ratio	2.8	1.44	1	1	1.28	2.8

